

Investor Presentation – Q1 FY 2012

July 2011

Disclaimer



This presentation is strictly confidential and may not be copied, published, distributed or transmitted. The information in this presentation is being provided by Development Credit Bank Limited (the "Bank").

This presentation has been prepared for information purposes only and is not an offer or invitation, directly or indirectly, to buy or sell any securities, nor shall part, or all, of this presentation form the basis of or be relied on in connection with, any contract or investment decision in relation to any securities. This presentation is not an offer document or a prospectus under the Companies Act, 1956, as amended, the Securities and Exchange Board of India (Issue of Capital and Disclosure Requirements) Regulations, 2009, as amended and any other applicable law.

This presentation contains forward-looking statements based on the currently held beliefs and assumptions of the management of the Bank, which are expressed in good faith and, in their opinion, reasonable. Forward-looking statements involve known and unknown risks, uncertainties and other factors, which may cause the actual results, financial condition, performance, or achievements of the Bank or industry results to differ materially from the results, financial condition, performance or achievements expressed or implied by such forward-looking statements. The risks and uncertainties relating to these statements include, but are not limited to, risks and uncertainties regarding expansion plans and the benefits there from, fluctuations in our earnings, our ability to manage growth and implement strategies, intense competition in our business including those factors which may affect our cost advantage, our ability to attract and retain highly skilled professionals, changes in technology, availability of financing, our ability to successfully complete and integrate our business plans, liabilities, political instability and general economic conditions affecting our industry. Given these risks, uncertainties and other factors, recipients of this document are cautioned not to place undue reliance on these forward-looking statements. The Bank disclaims any obligation to update these forward-looking statements to reflect future events or developments.

This presentation is not an offer of securities for sale in the United States or in any other jurisdiction. Securities may not be offered or sold in the United States absent registration or an exemption from registration. No shares or other securities may be offered or sold other than in compliance with the laws of relevant jurisdictions, including the United States Securities Act of 1933, as amended.

By viewing this presentation you acknowledge that you will be solely responsible for your own assessment of the market and the market position of the Bank and that you will conduct your own analysis and be solely responsible for forming your own view of the potential future performance of the business of the Bank.

Except as otherwise noted, all of the information contained herein is preliminary and indicative and is based on management information, current plans and estimates. Industry and market-related information is obtained or derived from industry publications and has not been verified by us. The information contained in this presentation, except as otherwise noted, is only current as of the date of the presentation, is subject to change without notice. The Bank may alter, modify or otherwise change in any manner the content of this presentation, without any obligation to notify any person of such revision or changes. Persons relying on the information in this presentation should do so at their own risk and the Bank shall not be responsible for any kind of consequences or liability to any person arising out of, relying and acting upon any such information.

Financial numbers are rounded off to nearest whole number



DCB Bank – Overview

Business Strategy & Financials

Annexure

DCB Bank – Overview



DCB Bank – at a glance

- Development Credit Bank Ltd (DCB Bank) http://www.dcbbank.com is a modern emerging new generation private sector bank.
 Present since 1930s, DCB is the only co-operative bank in India to have been converted into a private sector commercial bank in 1995
- Distribution network of 82 branches across 28 cities and 138 ATMs (as on June 30, 2011)

Comprehensive product range & scalable infrastructure

- Business model focused on achieving a balance between Retail Mortgages, Micro SME(MSME), SME, Agri/Microfinance and mid-Corporate
- · Comprehensive range of banking products across all businesses
- Modern systems and infrastructure to support growth- Finacle, FinnOne, CMS, Internet and Mobile banking

Traditional loyal customer base

- Traditional sticky customer base helped by presence of branch network in select areas of Maharashtra, Gujarat & AP
- Provides DCB Bank access to low cost deposits

Continued focus on building low cost franchise

- · Continued focus on building a low cost deposit franchise with strong capital position
- CASA of 33.31% and CRAR of 12.92% under Basel II (as on June 30, 2011)

Steady improvement in credit ratings

- Rating agencies have upgraded the rating guidelines for DCB Bank
- Crisil rating (Long term): BBB + / Stable, Crisil rating (Short term): P1 and Fitch rating: BBB / Stable

Robust Promoter background

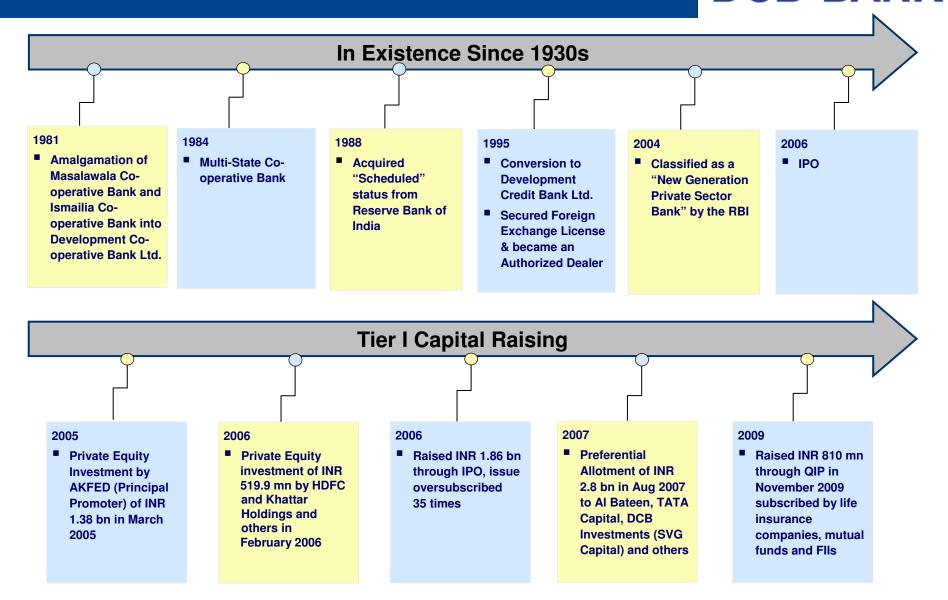
- DCB's promoter, Aga Khan Fund for Economic Development (AKFED) http://www.akdn.org/akfed is present in 16 countries employing over 30,000 people
- Promoter group holds 23.08% stake in DCB (as on June 30, 2011)

Pedigreed board and experienced Management team

- Nasser Munjee, Chairman: Ex- Executive Director HDFC, instrumental in setting up IDFC & sits on the boards of many large Indian companies
- Murali M. Natrajan, MD & CEO: worked in Standard Chartered Bank (Global Head SME Banking), Citibank, American Express; strong Retail Banking & SME experience in India & abroad

Key Milestones

DCB BANK



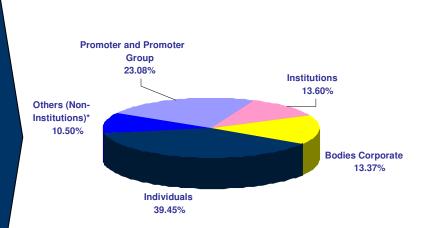
Robust Promoter Background and Strong Investor Profile



Shareholding Pattern (June 30, 2011)

Shareholding Pattern

DCB BANK



*Includes Clearing Members (1.27%), Non Resident Indians (2.87%), Foreign Corporate Bodies (6.34%), Directors and their relatives (0.02%)

Key non-promoter shareholders

- Al Bateen Investment Co LLC: 3.69%
- The India Fund, INC: 3.58%
- Tata Capital Ltd: 3.29%
- DCB Investments Ltd. (SVG Capital): 2.65%
- HDFC Ltd: 2.02%
- Satpal Khattar: 1.62%
- Sundaram BNP Paribas Mutual Fund: 1.36%
- The Royal Bank of Scotland PLC as: 1.33% Depository of First State Indian Subcontinent Fund a Subfund of First State Investment
- Girdharilal Lakhi: 1.23%
- Macquarie Bank Ltd.: 1.07%



Aga Khan Fund for Economic Development

> Principal Promoter

- DCB Bank is promoted by the Aga Khan Fund for Economic Development (AKFED) http://www.akdn.org/akfed
- AKFED is an international development enterprise. It is dedicated to promoting entrepreneurship and building economically sound companies
- AKFED operates as a network of affiliates with more than 90 separate project companies employing over 30,000 people. The Fund is active in 16 countries in the developing world

Experienced Board

DCB BANK

Nasser Munjee

Non- Executive Chairman

Ex- Executive Director – HDFC, instrumental in setting up IDFC. Sits on 15 corporate Boards in India including HDFC, Tata Motors etc

Murali M. Natrajan

Managing Director & CEO

Standard Chartered Bank, Citibank, American Express – *28 yrs exp.

Sukh Dev Nayyar

Associated with ANZ Grindlays Bank plc for over 30 yrs. Last assignment with Grindlays as Head - Corporate Banking & Investment Banking. Independent Director on the boards of Diamond Trust Bank Kenya and Greaves Cotton

Suhail Nathani

Founder Partner of Economic Laws Practice, a law firm. Serves as an Independent Director on the Board of Phoenix Mills, India Advisory Board of Duke University etc.

Shabir Kassam

 Certified Public Accountant from Australia and a Fellow of the Association of Chartered Accountants, United Kingdom.
 Banking consultant for the last eight years

Private & Confidential

Rajab Momin

Bachelor of Commerce and Fellow of Institute of Chartered Accountants of India. Experience in the field of accounting and audit

Board of Directors DCB BANK

Amir Sabuwala

Specializes in Small Scale Industries. Set up several small-scale industries over the past 32 years which include - Premier Chemicals, Asian Industries, Life Technologies, etc

Darius Udwadia

 Solicitor & Advocate of the Bombay High Court and Solicitor of the Supreme Court of England and Wales. Founder Partner of Udwadia & Udeshi. Independent Director on the Boards of several corporate entities

Narayan Seshadri

7

 Specialization in the field of agriculture, SSI & Rural economy. Corporate consultant and is on the Board of a number of companies

Nasim Devji

Fellow of the Institute of Chartered
Accountants of England & Wales (FCA).
Currently working as Managing Director of
Diamond Trust Bank Kenya & Group CEO
of Diamond Trust Banks in East Africa

Strong Management Team

DCB BANK

Bharat Sampat

Chief Financial Officer
ABN Amro Bank, Standard Chartered
Bank, ANZ Banking Group, Hoechst
India – *27 yrs exp.

R. Venkattesh

Head - HR, IT & Operations
Standard Chartered Bank, ANZ
Grindlays Bank, Hindustan Petroleum –
21 yrs exp.

Rajesh Verma

Head - Treasury
State Bank of India – *32 yrs exp.

Abhijit Bose

Head – Retail Assets
Standard Chartered Bank, Citibank,
Eldeco Housing Industries and GIC
Housing – *19 yrs exp.

Ravi Kumar

Chief Internal Auditor
Samba Financial Group, Ernst & Young
– *14 yrs exp.

Manoj Joshi

Business Head – SME ICICI Bank, Epcos Ferrites and Uniworth Group – 16 yrs exp.

Murali M. Natrajan

Managing Director & CEO
Standard Chartered Bank, Citibank,
American Express – *28 yrs exp.

Management

DCB BANK

Gaurav Mehta

Head – Marketing, Corporate
Communication & Public Relations
HSBC India, Convergys, GE Capital and
Taj Group of Hotels – 16 yrs exp.

Hemant Barve

Company Secretary
Ritchie Steuart Investments and Union
Bank of India – 37 yrs exp.

Praveen Kutty

Head- Retail, SME Banking Citibank – *20 yrs exp.

Anoop Prabhakar

Head - Corporate Banking State Bank of India – * 34 yrs exp.

J. K Vishwanath

Chief Credit Officer
Fullerton India, Citigroup and Eicher
Group – 18 yrs exp.

Sridhar Seshadri

Financial Controller
ICICI Bank, Syndicate Bank and State
Bank of India – 29yrs exp.

Sachin Patange

Chief Compliance Officer
Reserve Bank of India – 21 yrs exp.

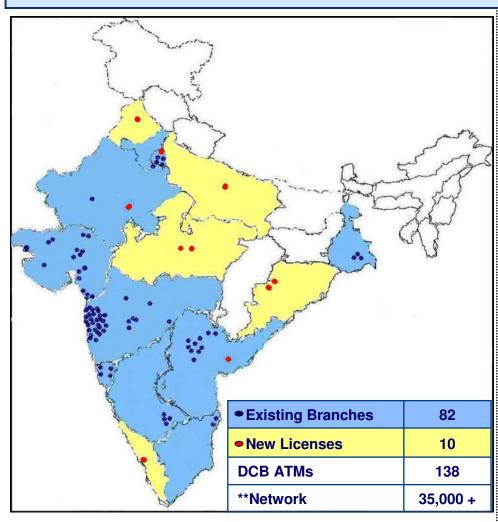
Narendranath Mishra

Head - AIB
ICICI Bank and Rallis India – 12 yrs exp.

82 Branches, Strong Presence in the Western Region

DCB BANK

Branch Network



- * Branch locations as shown on the map are approximate may not represent the exact location
- ** Tie up with Euronet enables DCB Bank customers to access VISA ATMs across the world

GOA: (4)

- Mapusa (1)
- Margao (1)
- Panaji (1)
- Vasco -Da-Gama (1)

GUJARAT: (16)

- Ahmedabad (3)
- Ankleshwar (1)
- Vadodra (1)
- Bhuj (1)
- Daman (1)
- Dediapada (1)
- Gandhinagar (1)
- Rajkot (1)
- Sidhpur (1)
- Silvassa (1)
- Surat (1)
- Vapi (1)
- Mandvi (1)
- Netrang (1)

MAHARASHTRA: (35)

- Aurangabad (1)
- Mumbai & Its Suburbs (28)
- Nanded (1)
- Nashik (1)
- Pune (4)

ANDHRA PRADESH: (10)

- Hyderabad (8)
- Warangal (2)

HARYANA: (1)

Gurgoan (1)

KARNATAKA: (4)

■ Bengaluru (4)

NEW DELHI: (6)

- Chandni Chowk (1)
- Connaught Place (1)
- Greater Kailash II (1)
- Kapashera Road (1)
- Kondli (1)
- Preet Vihar (1)

RAJASTHAN: (1)

Jodhpur (1)

TAMIL NADU: (2)

Chennai (2)

WEST BENGAL: (3)

Kolkata (3)

May-11:DCB Bank received permission from Reserve Bank of India to open 10 new branches (6 - metros and 4 - Semi urban / Rural)

Products & Services

DCB BANK

Retail Banking

Deposit Products:

- Current and Savings
- Term Deposits
- NRI Deposits
- Corporate Salary
- POS Terminals
- Lockers

Cards:

- ATM Card
- Debit Card
- Travel Card***
- Secured Card***
- Gift Card***
- Credit Card*

Payments:

- Remittances
- Bill / Utility Payments
- RTGS / NEFT
- On-line Share Trading/Demat
- Tax Payments

Loans:

- Auto Loans*
- Commercial Vehicle*
- Construction Equipment*
- Gold Loans
- Home Loans
- Loan Against Property
- Loan Against Shares

Wealth Management:

- Investment Advice
- Mutual Funds
- Life Insurance and General Insurance

Services:

- 24/7 Phone Banking
- Any Branch Banking

Privilege Banking

Internet and Mobile Banking

SME, Corporate Banking, NBFCs, Co-operative Banks

- Current Account
- Trade Current Account
- Working Capital
- Term Loans
- Supply Chain
- Portfolio Buyout
- Import /Export
- Bills Collection
- Foreign Exchange
- Letters of Credit
- Guarantees

- Cash Management**
- BTGS /NEFT
- Internet Banking

Treasury, NBFCs, Co-operative Banks

- Statutory Reserves Management
- Liquidity Management
- Trading in Government Securities
- Foreign Exchange
- Corporate Bonds
- CDs
- Equity Investment

DCB offers a comprehensive range of products and services

^{*}Offered to existing customers only ** DCB Bank has tie up with HDFC Bank and Axis Bank to provide customers with cash management facilities at over 500 locations across india

^{***} Launched on trial basis

DCB BANK

	Feb 28, 2009	Jul 31, 2009	Sep 30, 2010
CRISIL			
- Long Term	-	BBB/ Stable	BBB +/Stable
- Short Term	P1	P1	P1
FITCH	BBB/ Negative	BBB/ Negative	BBB/ Stable
Brickworks	-	BWR A-/ Stable	BWR A-/Stable

11



DCB Bank – Overview

Business Strategy & Financials

Annexure

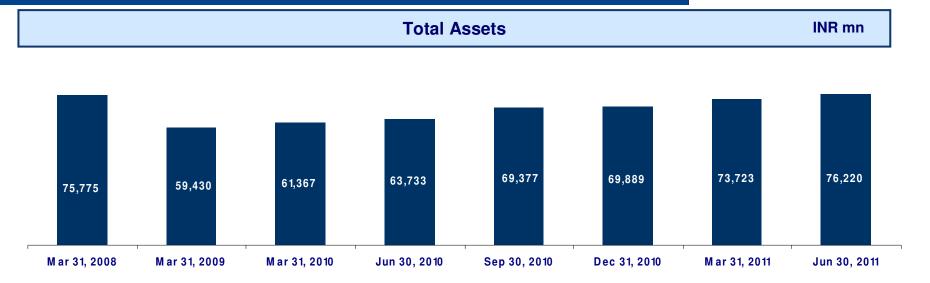
Business Strategy

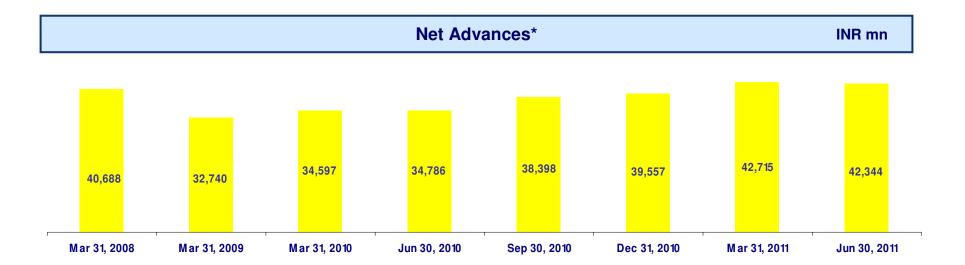


- Grow Retail Mortgages, micro SME, SME, mid- Corporate and Agri & Inclusive Banking with a "customer centric approach". Concentrate on secured lending & diversified portfolio
- Retail branch centric
 - Low cost deposits (CASA / Term)
 - Secured lending (Home loans, Loan against property, Loan Against Term Deposit)
 - Micro SME
 - Traditional customer base
 - Third party fee income
- Treasury Liquidity management, opportunity for gains within acceptable risks
- Relentless focus on Costs / Income Ratio and Service
- Stringent mechanism for managing Credit and Operational risks
- Continuously improve people quality and delivery

Calibrated Growth in Balance Sheet



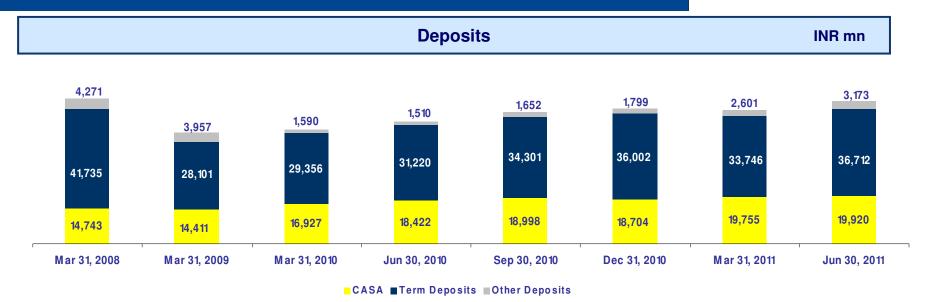




^{*} Net Advances – Gross advances less (net of) provisions Private & Confidential

Build Stable Deposit Base – Focus on CASA





	Mar 31, 2009	Mar 31, 2010	Jun 30, 2010	Sep 30, 2010	Dec 31, 2010	Mar 31, 2011	Jun 30, 2011
Retail Deposits/ Total Deposits	67.53%	81.54%	79.77%	78.65%	78.98%	81.17%	81.95%
CASA Ratio	31.01%	35.36%	36.02%	34.57%	33.10%	35.21%	33.31%

Access to low cost stable funding source to support advance growth without undue reliance on volatile wholesale funding

Deposit Per Branch Improving





INR mn



■ Retail CASA ■ Retail Term Deposits

Retail Deposits / Branch

INR mn



■ Retail CASA / Branch ■ Retail Term Deposits / Branch

Consistent Growth in Strategic Businesses



INR mn	Mar 31, 2008	Mar 31, 2009	Mar 31, 2010	Mar 31, 2011	Jun 30, 2011
CASA	14,743	14,411	16,927	19,755	19,920
Retail Term Deposits	17,502	18,132	23,056	27,085	30,250
Mortgages (sourced & acquired)	2,464	2,626	4,118	10,811	12,529
SME + Micro SME	1,673	4,483	6,004	10,219	10,423
Agri & Inclusive Banking	3,390	5,710	8,583	8,502	7,259
Corporate Banking	18,458	9,327	11,095	11,051	10,268

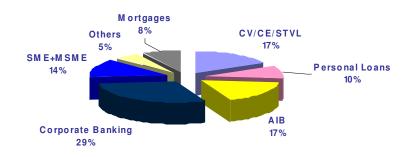
17

Diversified Portfolio

DCB BANK

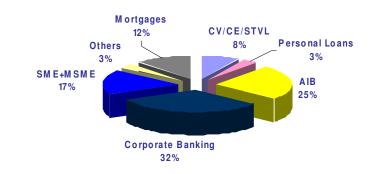
Portfolio* as on Mar 31, 2009

Retail Banking - 40%



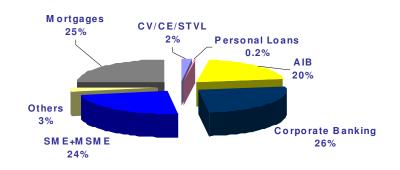
Portfolio* as on Mar 31, 2010

Retail Banking - 26%

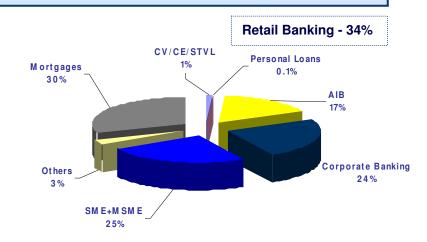


Portfolio* as on Mar31, 2011

Retail Banking - 30%



Portfolio* as on Jun 30, 2011

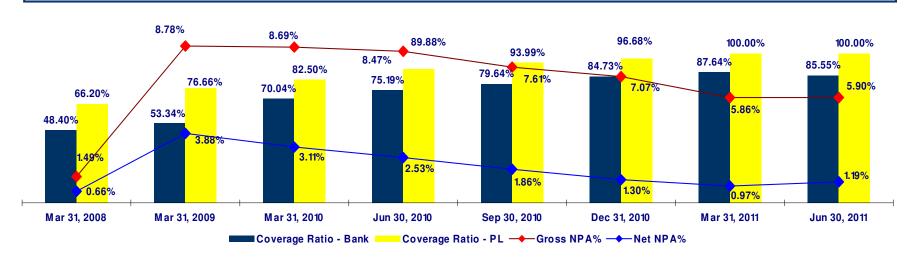


^{*} AIB – Agri & Inclusive Banking, MSME – Micro SME, CV / CE / STVL – Commercial Vehicle, Corporate Equipment and Small Ticket Vehicle Loan

Strong Provision Coverage



Key Ratios



INR mn	Mar 31, 2009	Mar 31, 2010	Jun 30, 2010	Sep 30, 2010	Dec 31, 2010	Mar 31, 2011	Jun 30, 2011
Personal Loans	1,326	1,694	1,659	1,617	1,586	1,293	1,267
CV/CE/STVL*	533	599	584	540	496	452	426
Corporate	988	594	590	654	617	588	660
Others	209	305	307	296	274	303	270
Gross NPA	3,056	3,192	3,140	3,107	2,973	2,636	2,623
Net NPA**	1,270	1,076	878	714	515	412	504

^{*} CV / CE / STVL represents Commercial Vehicle, Construction Equipment and Small Ticket Vehicle Loan

Private & Confidential


^{**} Net NPA = Gross NPA - (Balance in Interest Suspense account + DICGC/ECGC claims received and held pending adjustment + Part payment received and kept in suspense account + total provisions held)

Investment in Front Line for CASA Growth





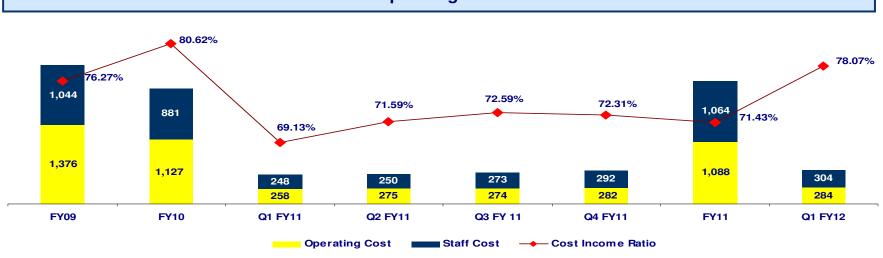
INR mn



Other Income Net Interest Income


Operating Cost

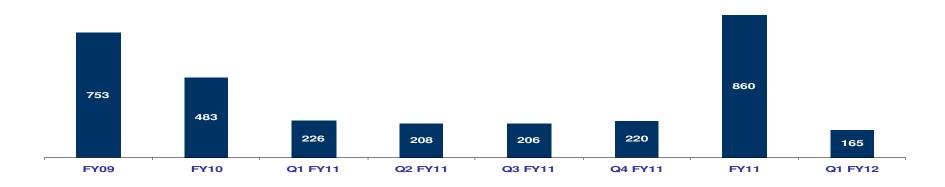
INR mn




Consistent Operating Performance









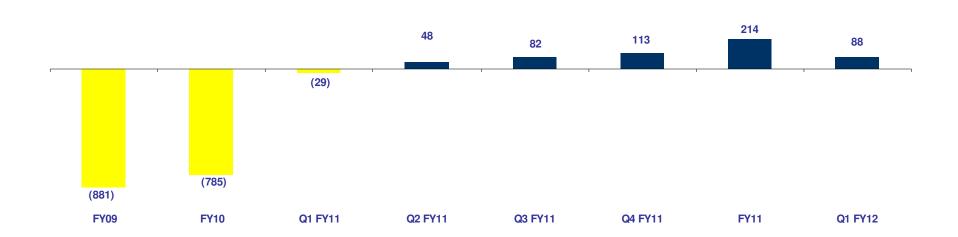
^{*} Provisions include provisions for NPAs, standard assets, income tax, fringe benefit tax, other assets, restructured advances etc Provisions also includes depreciation on investments and sacrifice of one time settlement

Bottom Line Improvement



Net Profit / Loss *

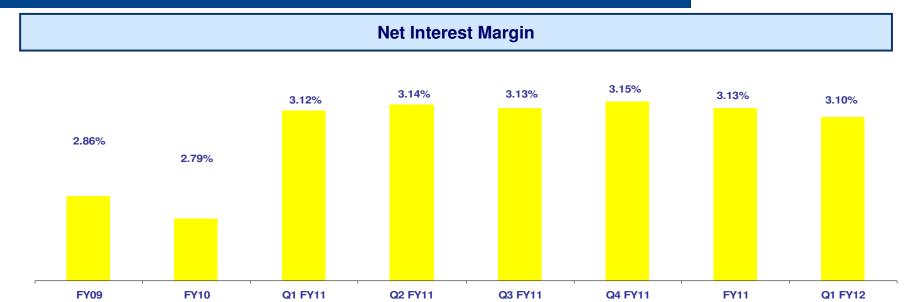
INR mn

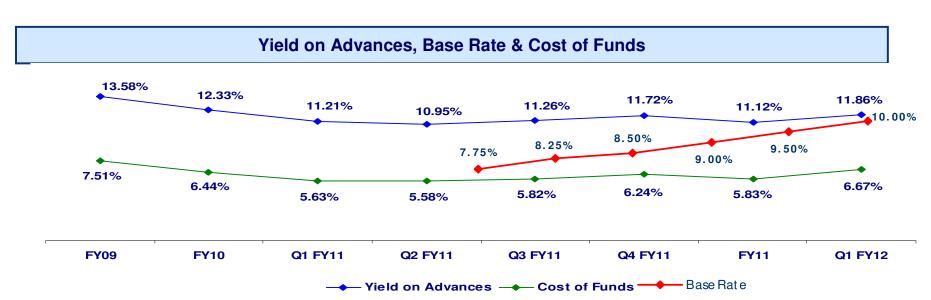


^{*} Net Profit / (loss) represents post tax numbers

Yield, Cost of Funds and NIM







Other Income

DCB BANK

INR mn	FY09	FY10	Q1FY11	Q2FY11	Q3FY11	Q4FY11	FY11	Q1FY12
Commission, exchange and brokerage	768	664	156	175	165	166	661	170
Sale of investments	20	178	86	36	57	74	253	48
Sale of land, buildings and other assets	47	(3)	(2)	(2)	(1)	16	11	(14)
Exchange transactions	224	64	18	29	17	25	90	21
Lease income	-	9	-	-	-	-	-	-
Miscellaneous income	142	159	41	31	22	12	106	10
Total	1,201	1,071	299	269	260	293	1,121	235

24

Treasury



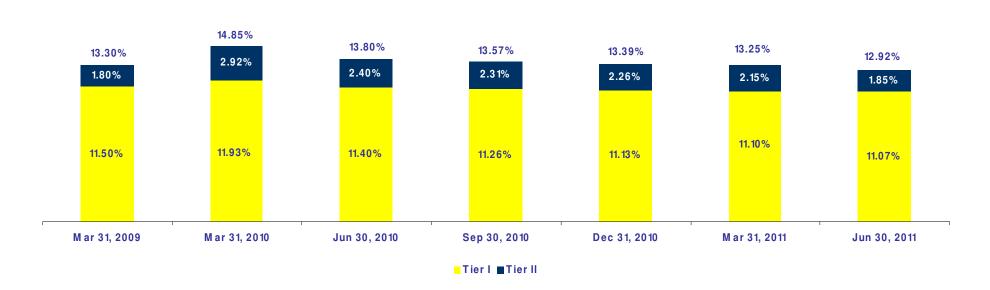
INR mn	Mar 31, 2009	Mar 31, 2010	Mar 31, 2011	Jun 30, 2011
SLR	12,675	15,789	17,512	20,068
Non-SLR	3,542	4,390	5,439	4,206
Total Investments *	16,217	20,179	22,951	24,274
нтм	10,808	16,890	18,847	19,157
AFS	4,630	3,263	3,029	4,026
HFT	779	26	1,075	1,091
Total Investments *	16,217	20,179	22,951	24,274

^{*} Represents Net investments (HTM – Held To Maturity, AFS – Available For Sale, Held For Trading)

Capital Adequacy Ratios



Capital Adequacy Ratios - Basel II



DCB has following approvals for raising capital in the future:

- Tier I QIP not exceeding INR 3,000 mn
- Tier I Rights not exceeding INR 2,000 mn



DCB Bank – Overview

Business Strategy & Financials

Annexure

Balance Sheet

DCB BANK

INR mn	Mar 31, 2009	Mar 31, 2010	Jun 30, 2010	Sep 30, 2010	Dec 31, 2010	Mar 31, 2011	Jun 30, 2011
Shareholder's Equity	5,957	5,990	5,960	6,003	6,086	6,187	6,273
Deposits	46,469	47,873	51,152	54,951	56,506	56,102	59,805
Borrowings ¹	3,455	5,035	3,840	5,648	4,534	8,607	7,238
Other Liabilities & Provisions ¹	3,523	2,447	2,754	2,747	2,736	2,800	2,876
Cash, Inter-bank, etc	6,534	3,324	5,647	6,177	5,162	4,871	6,407
Investments	16,217	20,179	20,057	20,975	21,771	22,951	24,274
Advances	32,740	34,597	34,786	38,398	39,557	42,715	42,344
Fixed Assets	1,489	1,358	1,326	1,308	1,294	1,275	1,238
Other Assets	2,450	1,909	1,918	2,518	2,106	1,912	1,957
Credit Deposit Ratio	70.46%	72.27%	68.00%	69.88%	70.00%	76.14%	70.80%

INR mn	Mar 31, 2009	Mar 31, 2010	Jun 30, 2010	Sep 30, 2010	Dec 31, 2010	Mar 31, 2011	Jun 30, 2011
CASA	14,411	16,927	18,422	18,998	18,704	19,755	19,920
Other Deposits	32,058	30,946	32,730	35,953	37,802	36,347	39,885
Total Deposits	46,469	47,873	51,152	54,951	56,506	56,102	59,805
CASA Ratio	31.01%	35.36%	36.02%	34.57%	33.10%	35.21%	33.31%

^{1 :} Subordinated debt included in borrowings since March 31, 2010 as per RBI guidelines, same included in other liabilities and provisions in earlier periods

Profit & Loss

DCB BANK

INR mn	FY09	FY10	Q1FY11	Q2FY11	Q3FY11	Q4FY11	FY11	Q1FY12
Net Interest Income	1,972	1,420	433	464	493	502	1,891	519
Other Income	1,201	1,071	299	269	260	292	1,121	234
Operating Income	3,173	2,491	732	733	753	794	3,012	753
Operating Expenses	(2,420)	(2,008)	(506)	(525)	(547)	(574)	(2,152)	(588)
Operating Profit	753	483	226	208	206	220	860	165
Total Provisions	(1,634)	(1,268)	(255)	(160)	(124)	(107)	(646)	(77)
PAT	(881)	(785)	(29)	48	82	113	214	88
Cost Income Ratio	76.27%	80.62%	69.13%	71.59%	72.59%	72.31%	71.43%	78.07%

29

DCB BANK

Thank you

Private & Confidential